Technical Data Sheet



UR5623 Polyurethane Resin

UR5623 is a two part, high performance polyurethane especially formulated for potting and encapsulating. The cured product exhibits a high degree of toughness and is particularly suited to applications with stringent temperature cycling or thermal shock requirements.

- Tough polyurethane resin; ideal for applications with varying temperature conditions
- UL approved to UL94 V-0; high level of flame retardancy
- Low mixed system viscosity; ensures quick and efficient potting processes
- Excellent adhesion to a wide variety of substrates

Approvals RoHS-2 Compliant (2011/65/EU): Yes

UL Approval: Meets UL94 V-0

Typical Properties

Liquid Properties: Base Material Polyurethane

Density Part A - Resin (g/ml) 1.65 Density Part B - Hardener (g/ml) 1.24 Part A Viscosity (mPa s @ 23°C) 20000 Part B Viscosity (mPa s @ 23°C) 50 Mixed System Viscosity (mPa s @ 23°C) 2000 Mix Ratio (Weight) 6.93:1 Mix Ratio (Volume) 5.18:1 Usable Life (20°C) 30 mins Gel Time (23°C) 60 mins Cure Time (23°C) 24 hours Cure Time (60°C) 3 hours Colour Part A - Resin White Colour Part B - Hardener Dark Amber

Storage Conditions Dry Conditions: Above 15°C, Below 35°C

< 1%

Shelf Life 12 months
Exotherm
(Measured on 100ml sample in a cylinder of diameter 49.4mm @ 20-25°C)

12 months

< 35°C

Copyright Electrolube 2013

Shrinkage

All information is given in good faith but without warranty. Properties are given as a guide only and should not be taken as a specification.

Electrolube cannot be held responsible for the performance of its products within any application determined by the customer, who must satisfy themselves as to the suitability of the product.

Ashby Park, Coalfield Way, Ashby de la Zouch, Leicestershire LE65 1JR T +44 (0)1530 419 600 F +44 (0)1530 416 640 BS EN ISO 9001:2008 Certificate No. FM 32082





Cured System: Thermal Conductivity (W/m.K) 0.45
Cured Density (g/ml) 1.59

Temperature Range (°C) -40 to +100

Max Temperature Range (Short Term (°C)/30 mins)
(Application and Geometry Dependent)
Dielectric Strength (kV/mm)

Volume Resistivity (ohm-cm)

Shore Hardness

Colour (Mixed System)

+110

18

10¹⁴

50

White

Flame Retardancy Meets UL94 V-0

Loss Tangent @ 50 Hz 0.015

Permittivity @ 50 Hz 3.90

Comparative Tracking Index >600 Volts

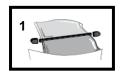
Water Absorption (9.7mm thick disk, 51mm diameter)

10 days @ 20°C / 1 hour @ 100°C <0.5% / 1%

Mixing Procedures

Resin Packs

When in Resin pack form, the resin and hardener are mixed by removing the clip and moving the contents around inside the pack until thoroughly mixed. To remove the clip, remove both end caps, grip each end of the pack and pull apart gently. By using the removed clip, take special care to push unmixed material from the corners of the pack. Mixing normally takes from two to four minutes depending on the skill of the operator and the size of the pack. Both the resin and hardener are evacuated prior to packing so the system is ready for use immediately after mixing. The corner may be cut from the pack so that it may be used as a simple dispenser.

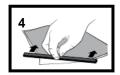


Elongation At Break

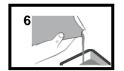




Not Measured







Copyright Electrolube 2013

All information is given in good faith but without warranty. Properties are given as a guide only and should not be taken as a specification.

Electrolube cannot be held responsible for the performance of its products within any application determined by the customer, who must satisfy themselves as to the suitability of the product.

Ashby Park, Coalfield Way, Ashby de la Zouch, Leicestershire LE65 1JR T +44 (0)1530 419 600 F +44 (0)1530 416 640 BS EN ISO 9001:2008 Certificate No. FM 32082





Bulk Mixing

When mixing, care must be taken to avoid the introduction of excessive amounts of air. Automatic mixing equipment is available which will not only mix both the resin and hardener accurately in the correct ratio but do this without introducing air. Containers of Part A (Resin) and Part B (Hardener) should be kept sealed at all times when not in use to prevent the ingress of moisture. Bulk material must be thoroughly mixed before use. Incomplete mixing will result in erratic or partial curing.

General

Sedimentation of the resin has been minimised by careful attention to the formulation. However, any sediment which may have occurred over long periods of time must be dispersed before removing any material from the container. This dispersion can be carried out (if necessary) by stirring with a broad bladed spatula or gently rolling the can. Take care not to introduce excessive amounts of air during this operation or it may be necessary to re-evacuate the resin. Sedimentation will be accelerated by storage at high temperatures. Sedimentation found in resin packs forms no problem since the sediment is re-mixed when the pack is used.

Additional Information

Cleaning: It is far easier for machines & containers to be cleaned before the resin has been allowed

to cure. Electrolube's RRS is suitable for cleaning machines and containers and cured

resin may be slowly softened and removed by soaking in our RRS.

Curing: Do not heat cure large volumes immediately. Allow these to gel at room temperature and

post-cure at high temperature if required (refer to liquid properties for details). Small

volumes (250ml) may be heat cured immediately.

Storage: When storing under very cold conditions, the hardener may crystallise. If this occurs,

simply warm (40°C) the container gently until all crystals have re-melted.

Health & Safety: Always refer to the Health & Safety data sheet before use. These can be downloaded

from www.electrolube.com

Revision 1: May 2014