



# **Ventilating Filters – Vandalism Proof**



# L1.0808 · L1.0809

- Connection up to M 42 x 2
- Nominal flow rate up to 850 l/min

# Description

### **Application**

Ventilation of tanks for hydraulic and lubrication systems, and gearboxes.

#### General

The oil levels in the tanks of hydraulic systems are subject to continuous variation due to temperature changes and the operation of cylinders and pressure vessels.

In order to prevent over pressure in the tanks, an exchange of air with the external atmosphere is necessary. By the use of a ventilating filter, the outside air that is drawn in is filtered and the ingress of dust is therefore prevented.

### Special features

The ventilation openings are designed that dust on the surface of the tank is not drawn in, and that the ingress of spray and rainwater is largely prevented.

The use in marine applications presents no problem due to the use of synthetic materials and stainless steel.

The patented vandalism proof ventilating filters can only be removed with the special tool supplied. This makes the removal of the ventilating filter or the ingress of dirt via the filling / ventilation opening considerably more difficult.

#### Design

Flow direction bi-directional (air IN/OUT). The star-shaped pleating of the filter material results in:

- large filter surfaces
- low pressure drop
- high dirt-holding capacities
- long service life

## Ordering options / versions

Integrated oil-level dipstick:

A dipstick can be integrated in the ventilating filter for checking the oil level. Therefore, a separate dipstick or an additional opening in the tank is not required.

### Double check valves:

By the use of double check valves, the exchange of air between the tank and the environment can be considerably reduced, whereby the ingress of dust is minimized and the lifetime of the air filter element can be increased. With the double check valve, an over-pressure can be created in the tank in order to improve the suction conditions for the pumps.

A further advantage is the reduction of spray water ingress and the loss of oil through the ventilating filter.

Vandalism proof version "Standard" (L1.0808):

Ventilating filters in the patented vandalism proof version Can only be removed with the special spanner supplied (A/F 47). This makes the removal of the ventilating filter or the ingress of dirt via the filling / ventilation opening considerably more difficult.

Vandalism proof version "Easy Lock" (L1.0809):

Ventilators in the patented "Easy Lock" version can only be removed with the special pin supplied.

Standard ventilating filters without vandalism proof see catalogue sheet 50.10. Filling and ventilating filters with and without vandalism proof see catalogue sheet 50.30

#### Maintenance

Ventilating filters should be changed at least every 1000 operating hours, or at minimum once a year.

# Characteristics

### Nominal flow rate

Up to 850 l/min (see Selction Chart, column 2) The nominal flow rates indicated by ARGO-HYTOS are based on the following criteria:

- Ventilating filters without double check valve:
   Δp < 0,03 bar</li>
- Ventilating filters with double check valve:
   Δp < 0,1 bar for air IN</li>

### Connection

Threaded ports according to ISO 228 or DIN 13.

Sizes see Selection Chart, column 6 (other port threads on request)

### Filter fineness

2 µm

Tested in a single pass test with ISO MTD

### **Hydraulic fluids**

Mineral oil and biodegradable fluids (HEES and HETG, see info sheet 00.20)

### Temperature range hydraulic fluid

- 30°C ... + 100°C (temporary - 40°C ... + 120°C)

### Temperature range environment

- 30°C ... + 100°C

# Materials

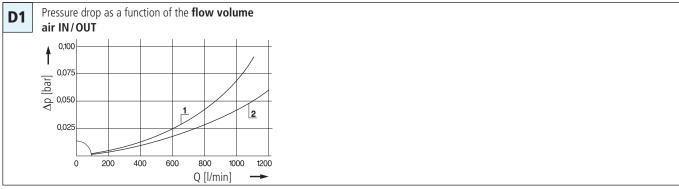
Cap: Polyamide, GF reinforced
Base: Polyamide, GF reinforced
Dipstick: Stainless steel (1.4301)
Spanner: Steel, galvanized
Gaskets: NBR (FPM on request)
Filter media: Composite, multi-layer

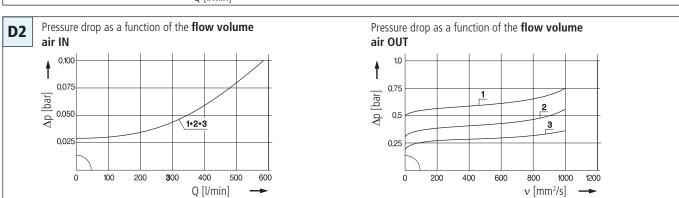
### Mounting position

No limitation, position on the tank see section Layout

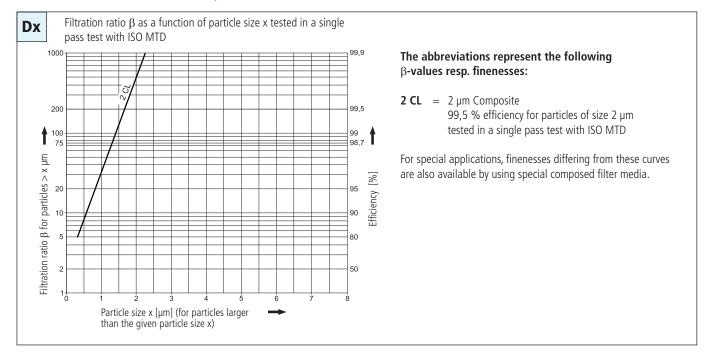
# Diagrams

# $\Delta p$ -curves for complete filters in Selection Chart, column 3





# Filter fineness curves in Selection Chart, column 4



# **Selection Chart**

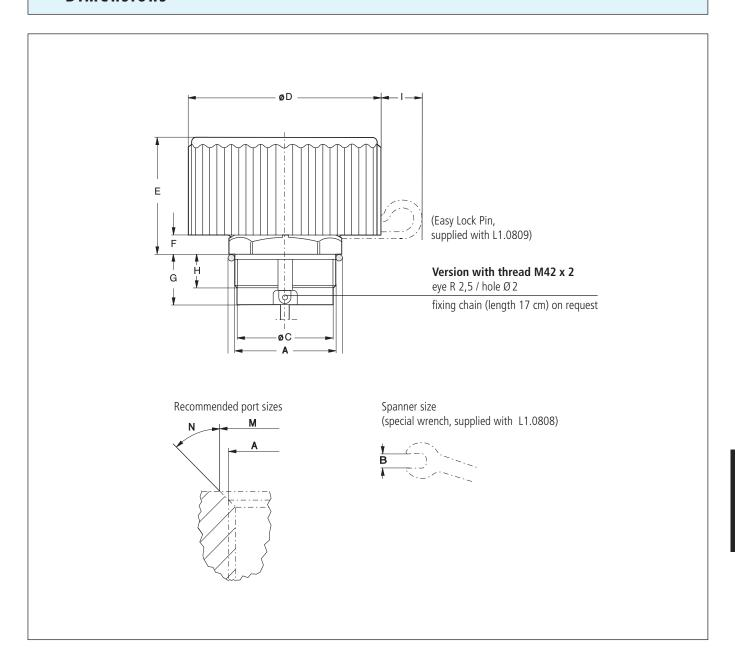
|  |       |              |              |                 | , DX         | / ,   |      | /      |        | alt /  |           | (2 /      | $\frac{1}{3}$        |
|--|-------|--------------|--------------|-----------------|--------------|-------|------|--------|--------|--------|-----------|-----------|----------------------|
|  |       | /3           | /<br>12 / 08 | 2,00            | . ae diagli. |       |      | in air | IN air | OU     | it L'amer | it Linent |                      |
|  |       | HON 13       | 1106         | CUNE            | 55 560/      | Anoi  | 01   | essure | essure | asule. | asule.    | asure     |                      |
| Part MO. Mountage grow 20 Connection of Caching Diesente air III Diparick Diparick weassurement 13  Bell and Caching Diesente air III Diparick Diparick weassurement 13  Bell and Caching Diparick weassurement 13  Bell and Caching Diparick weassurement 13  Bell and Caching Diparick Diparick weassurement 13  Bell and Caching Diparick Diparick weassurement 13  Bell and Caching Diparick Diparick Diparick weassurement 13  Bell and Caching Diparick Diparic |       |              |              |                 |              |       |      |        |        |        |           |           |                      |
|  | I/min |              |              | cm <sup>2</sup> |              | bar   | bar  | mm     | mm     | mm     | ,         | g         |                      |
| 1  | 2     | 3            | 4            | 5               | 6            | 7     | 8    | 9      | 10     | 11     | 12        | 13        | 14                   |
| L1.0808-00   | 850   | <b>D1</b> /2 | 2CL          | 203             | M 42 x 2,0   | -     | -    | -      | -      | -      | 1         | 140       | with spanner AF 47   |
| L1.0808-53   | 550 * | <b>D2</b> /3 | 2CL          | 203             | M 42 x 2,0   | -0,03 | 0,20 | -      | -      | -      | 2         | 160       | with spanner AF 47   |
| L1.0808-52   | 550 * | <b>D2</b> /2 | 2CL          | 203             | M 42 x 2,0   | -0,03 | 0,35 | -      | -      | -      | 2         | 160       | with spanner AF 47   |
| L1.0808-61   | 550 * | <b>D2</b> /1 | 2CL          | 203             | M 42 x 2,0   | -0,03 | 0,50 | -      | -      | -      | 2         | 160       | with spanner AF 47   |
|  |       |              |              |                 | ,            | .,    | .,   |        |        |        |           |           |                      |
| L1.0809-00   | 650   | <b>D1</b> /1 | 2CL          | 203             | G3/4         | -     | -    | -      | -      | -      | 1         | 140       | with Easy Lock Pin   |
| L1.0809-52   | 550 * | <b>D2</b> /3 | 2CL          | 203             | G3/4         | -0,03 | 0,20 | _      | _      | _      | 2         | 160       | with Easy Lock Pin   |
| L1.0809-51   | 550 * | <b>D2</b> /2 | 2CL          | 203             | G3/4         | -0,03 | 0,35 | -      | -      | -      | 2         | 160       | with Easy Lock Pin   |
| L1.0809-53   | 550 * | <b>D2</b> /1 | 2CL          | 203             | G3/4         | -0,03 | 0,50 | _      | _      | _      | 2         | 160       | with Easy Lock Pin   |
| 11.0003 33   | 330   | D2/1         | 201          | 203             | G 74         | 0,03  | 0,50 |        |        |        |           | 100       | With Eddy Lock i iii |
| L1.0809-01   | 850   | <b>D1</b> /2 | 2CL          | 203             | M 42 x 2,0   | _     | _    | _      | _      | _      | 1         | 140       | with Easy Lock Pin   |
| L1.0809-54   | 550 * | <b>D1</b> /2 | 2CL          | 203             | M 42 x 2,0   | -0,03 | 0,20 | _      | _      | -      | 2         | 160       | with Easy Lock Pin   |
| L1.0809-55   | 550 * | <b>D2</b> /3 | 2CL          | 203             | M 42 x 2,0   | -0,03 | 0,20 | _      | -      | _      | 2         | 160       | with Easy Lock Pin   |
| L1.0809-55   | 550 * | <b>D2</b> /2 | 2CL          | 203             |              |       |      | _      | _      | _      |           | 160       | ,                    |
| L1.0809-30   | 220   | DZ/ I        | 2CL          | 203             | M 42 x 2,0   | -0,03 | 0,50 | -      | -      | -      | 2         | 160       | with Easy Lock Pin   |
|  |       |              |              |                 |              |       |      |        |        |        |           |           |                      |
|  |       |              |              |                 |              |       |      |        |        |        |           |           |                      |
|  |       |              |              |                 |              |       |      |        |        |        |           |           |                      |
|  |       |              |              |                 |              |       |      |        |        |        |           |           |                      |
|  |       |              |              |                 |              |       |      |        |        |        |           |           |                      |
|  |       |              |              |                 |              |       |      |        |        |        |           |           |                      |
|  |       |              |              |                 |              |       |      |        |        |        |           |           |                      |
|  |       |              |              |                 |              |       |      |        |        |        |           |           |                      |
|  |       |              |              |                 |              |       |      |        |        |        |           |           |                      |
|  |       |              |              |                 |              |       |      |        |        |        |           |           |                      |
|  |       |              |              |                 |              |       |      |        |        |        |           |           |                      |
|  |       |              |              |                 |              |       |      |        |        |        |           |           |                      |
|  |       |              |              |                 |              |       |      |        |        |        |           |           |                      |
|  |       |              |              |                 |              |       |      |        |        |        |           |           |                      |
|  |       |              |              |                 |              |       |      |        |        |        |           |           |                      |
|  |       |              |              |                 |              |       |      |        |        |        |           |           |                      |
|  |       |              |              |                 |              |       |      |        |        |        |           |           |                      |
|  |       |              |              |                 |              |       |      |        |        |        |           |           |                      |
|  |       |              |              |                 |              |       |      |        |        |        |           |           |                      |
|  |       |              |              |                 |              |       |      |        |        |        |           |           |                      |
|  |       |              |              |                 |              |       |      |        |        |        |           |           |                      |
|  |       |              |              |                 |              |       |      |        |        |        |           |           |                      |
|  |       |              |              |                 |              |       |      |        |        |        |           |           |                      |
|  |       |              |              |                 |              |       |      |        |        |        |           |           |                      |
|  |       |              |              |                 |              |       |      |        |        |        |           |           |                      |
|  |       |              |              |                 |              |       |      |        |        |        |           |           |                      |
|  |       |              |              |                 |              |       |      |        |        |        |           |           |                      |
|  |       |              |              |                 |              |       |      |        |        |        |           |           |                      |

# Remarks:

• The ventilating filters listed in this chart are standard filters. If modifications are required, e.g., with integrated dipstick or oil separator, we kindly ask for your request.

 $^*\Delta p < 0,1$  bar for air IN

# Dimensions

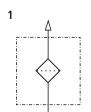


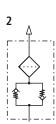
# Measurements

| Туре    | A*       | В     | С  | D  | E  | F   | G    | Н    | I  | М    | N   |
|---------|----------|-------|----|----|----|-----|------|------|----|------|-----|
| L1.0808 | M 42 x 2 | AF 47 | 40 | 80 | 50 | 8   | 21   | 14   | -  | 48   | 45° |
| L1.0809 | G3/4     | AF 33 | 24 | 80 | 50 | 7,5 | 17,5 | 13,5 | 16 | as A | 45° |
| L1.0809 | M 42 x 2 | AF 47 | 40 | 80 | 50 | 8   | 21   | 14   | 16 | 48   | 45° |

<sup>\*</sup> The thread dimensions do not exactly conform to the DIN ISO standard thread (functioning with the DIN ISO standard thread is guaranteed)

# Symbols





# Layout

#### Sizes

The determining factor for selecting the size is the maximum over / under pressure allowed in the container.

For versions without double check valves, the initial pressure drop with a clean air filter should not exceed 0.03 bar.

For versions with double check valves, the initial pressure drop for air IN with a clean air filter should not exceed 0.1 bar.

#### Filter fineness

In the ideal case, the fineness of the ventilating filter matches the fineness of the system filter (see also CETOP RP 98 H).

By the use of filter fineness 2 CL the ingress of dust into the tank is effectively reduced.

### Mounting

The ventilating filter should be mounted in a low-dust area of the machine and not in depressions in which water can collect.

For mobile use, the ventilating filter is to be mounted on the tank such that neither splashing oil from the inside nor spray water from the outside can reach the area of the ventilation opening.

#### Double check valves

By the use of double check valves, the exchange of air between the tank and the environment can be considerably reduced, whereby the ingress of dust is minimized and the lifetime of the air filter element is increased. With the double check valve, a predefined level of pressure can be created in the tank in order to improve the suction conditions for the pumps. The valve opening pressure required for the ventilating filter can be approximately determined with the ideal gas equation depending on the following system characteristics:

- differential volume
- volume of oil in the system
- volume of air in the tank
- operating temperatures

Calculation tool available.

# **Quality Assurance**

## Quality management according to DIN EN ISO 9001

To ensure constant quality in production and operation, ARGO-HYTOS filter elements undergo strict controls and tests according to the following ISO standards:

| ISO 2941 | Verification of collapse/burst pressure rating            |
|----------|---|
| ISO 2942 | Verification of fabrication integrity (Bubble Point Test) |
| ISO 2943 | Verification of material compatibility with fluids        |

ISO 3968 Evaluation of pressure drop versus flow characteristics
ISO 16889 Multi-Pass-Test (evaluation of filter fineness and dirt-holding capacity)
ISO 23181 Determination of resistance to flow fatigue using high

Determination of resistance to flow fatigue using high viscosity fluid

Various quality controls during the production process guarantee the leakfree function and solidity of our filters.

Our engineers will be glad to advice you in questions concerning filter application, selection as well as the cleanliness class of the filtered medium attainable under practical operating conditions.

Illustrations may sometimes differ from the original. ARGO-HYTOS is not responsible for any unintentional mistake in this specification sheet.



### We produce fluid power solutions